# SCHOTT® FLM 4

## Super-luminosity LED fiber lighting module, CT 5700K, CRI 70, max. 2A LED current



#### SCHOTT® FLM 4-2A

The SCHOTT® LED fiber lighting module - FLM - platform has been specifically developed for most efficient coupling of LED light into small-size fiber optic bundles. This makes the SCHOTT® FLM 4 an excellent choice for medical applications, where smaller light guides with active diameters from 3.0 to 5.0 mm are commonly used.

This 2A version was specially designed for a small footprint of the unit. Utilizing high brightness LEDs combined with an optimized optical focusing system the SCHOTT® FLM 4 generates app. 400lm out of a typical SCHOTT® light guide at a medical suitable color temperature of 5700K and a typical CRI of 70. Customized versions with higher Color Rendering Indexes (CRI) as well as different color temperatures (CT) are available on request\*.

The encapsulated SCHOTT® FLM - containing LEDs and focusing optics - has an integrated fan to ensure optimum cooling for long lifetime. The small footprint of the module allows easier integration into end-users systems.

The separate control electronics monitors the LEDs for overheating condition, ensuring the system to have a long lifetime. Driven by constant current the light intensity of the LEDs can be continuously dimmed between 0 and 100% - while being flicker-free.

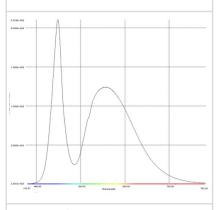
The external triggering option can be utilized to make fast movements visible - a feature important for applications in the ENT environment to make movement of vocal chords visible.

\* Customized versions are only made upon customer request and require minimum order and calloff quantities!



#### **Spectrum**

Spectrum of the SCHOTT® FLM 4, measured with SCHOTT® light guide\*)



\*) PURAVIS® GOF70, active diameter 4.8 mm, input hot-fused, length 2300 mm

#### **Fiber Optic Light Guides**

The SCHOTT® FLM 4 illuminates active light guide diameter between  $3.0-5.0\ mm$ .

Smaller diameter require an optimized optical system. Hot-fused input ends can increase overall light output by 15%.

Please contact your SCHOTT representative for further information.



#### Technical Data for SCHOTT® FLM 4-2A **Optical Data** LED Type White High Brightness LED Color Temperature CCT 5700 Kelvin (initial value) Color Rendering Index CRI Approximately 70 Typical Luminous Flux 900lm in Focal Area 400 lm out of SCHOTT® light guide (GOF 70, 4.8 mm, 2300 mm) Aperture angle 65° in 5 mm focal diameter Average LED Lifetime 30,000 hours (Luminous Flux reduced to 70% of Maximum) Please note LEDs are subject to certain manufacturing variations and can change their intensity and chromaticity depending on the type, power rate, life time and environmental conditions. **Electronic Data /PCB**

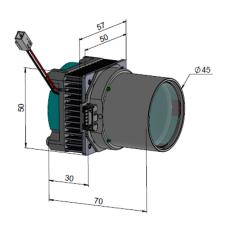
12 V DC +2V/-1V DC, 2 A max.

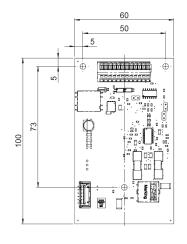
Operating Voltage / Current

LED Safety/redundancy

	Power Consumption	72 watt max
	Analog Input Voltage	0 - 5 V
	Range for Dimming	0 - 100 %
	Applicable Potentiometer for Dimming	10 ΚΩ
	Method of LED Dimming	Only for analog dimming: Linear Current Control 0-4000 mA / LED
	External Trigger Input	5 Hz – 1.2 KHz, var. pulse/pause ratio
	Interface/PCB	10-pin terminal connector socket for dimming, overheating protection, external trigger signal, 2-pin connector socket for power supply
Dimensions	Optics Module / Fan Focal Distance	Diameter 45 mm / 50mm x 50 mm, Length 70 mm 16 mm from front plane of metal housing
	Weight	Approximately 230 g
	PCB dimension (L x W)	100 mm x 60 mm
Operating Conditions	Ambient Temperature	+5 - +35 °C
	Relative Humidity	85% max. (non-condensing)
Transportation and Storage	Temperature	-20°C - +70 °C
	Relative Humidity	10 95 % (non-condensing)

Serial chain





### **Part Numbers** SCHOTT® FLM 4-2A Set 162 7291 5700K, CRI 70, max. 2A **LED** current Optics Module with fan, Control PCB and connection cable

All dimensions in mm

Lighting and Imaging SCHOTT North America, Inc. 122 Charlton Street Southbridge, MA 01550, USA Phone: +1 (508) 765-9744 lightingimaging@us.schott.com

www.us.schott.com/lightingimaging

